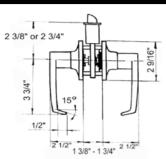
ETTER HOME PRODUCT

CANDLESTICK PARK COLLECTION SPECIFICATIONS

DARK BRONZE FINISH





(BHP)

ITEM# 40111DB - Passage Set

Grade III tubular passage set. All metal components

Door Prep - Crossbore 2 1/8", Edge Bore 1", Latch Face 1"x2 1/4"

Door Thickness - 1 3/8" to 1 3/4"

Function: Both levers always free

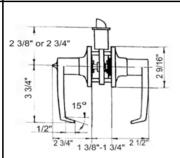
Strike - Full lip radius corner standard. Other options available

Latch - 1/2" throw bolt, 2 3/8" or 2 3/4" backset adjustable. Radius

corner face plate standard. Other options available

Door Handing - Non - handed





(BHP) ITEM# 40211DB - Privacy Set

Grade III tubular privacy set. All metal components

Door Prep - Crossbore 2 1/8", Edge Bore 1", Latch Face 1"x2 1/4"

Door Thickness - 1 3/8" to 1 3/4"

Function - Both sides lever locked or unlocked by center turn-button

inside. Also can be opened by emergency key out side

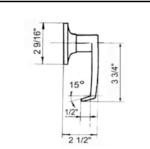
Strike - Full lip radius corner standard. Other options available

Latch - 1/2" throw bolt, 2 3/8" or 2 3/4" backset adjustable. Radius corner

face plate standard. Other options available

Door Handing - Non - handed





BHP ITEM# 40311DB - Dummy Lever

Grade III dummy lever. All metal components

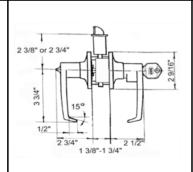
Door Prep - Surface mounted with 2 exposed mounting screws. No door prep needed

Door Thickness - greater than 1"

Function: Active lever, for doors where only a pull / push is required.

Door Handing - Non - handed





BHP ITEM# 45511DB - Entry Set

Grade III tubular Lever-Lever entry set. All metal components

Door Prep - Crossbore 2 1/8", Edge Bore 1", Latch Face 1"x2 1/4"

Door Thickness - 1 3/8" to 1 3/4"

Function: Both sides locked or unlocked by key out side or center turn-

button inside

Cylinder - 5 pins, Kwikset® KW 1 keyway

Strike - Full lip radius corner standard. Other options available

Latch - 1/2" throw dead latch, 2 3/8" or 2 3/4" backset adjustable. Radius

corner face plate standard. Other options available

Door Handing - Non - handed

1/2" RETURN, MEETS ADA CODE