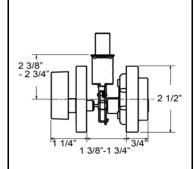
TER HOME PRODU

LOW - PROFILE SINGLE CYLINDER DEADBOLT SPECIFICATIONS

Combines Well With Skyline Boulevard Collection





(BHP) ITEM# SK10688CH Chrome Finish

All metal components with inner anti-pick shield

Door Prep - Crossbore 2 1/8", Edge Bore 1", Latch Face 1"x2 1/4" Door Thickness - 1 3/8" to 1 3/4"

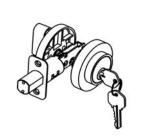
Function: Locked or unlocked by key out side or turn-piece inside. inside alway free

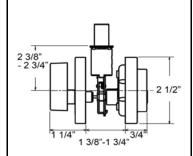
Cylinder - 5 pin KW1 keyway. Other options available

Strike - Packed with 1 Pc 1x 2 1/4" radius corner strike and 1 Pc full lip radius corner strike. Other options available

Latch - 1" throw bolt, 2 3/8" or 2 3/4" backset adjustable. Radius corner face plate standard. Other options available

Door Handing - Non-handed





(BHP) ITEM# SK10615SN Satin Nickle finish

All metal components with inner anti-pick shield

Door Prep - Crossbore 2 1/8", Edge Bore 1", Latch Face 1"x2 1/4" Door Thickness - 1 3/8" to 1 3/4"

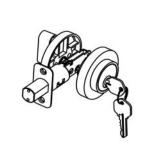
Function: Locked or unlocked by key out side or turn-piece inside. inside alway free

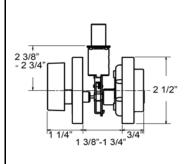
Cylinder - 5 pin KW1 keyway. Other options available

Strike - Packed with 1 Pc 1 x2 1/4" radius corner strike and 1 Pc full lip radius corner strike. Other options available

Latch - 1" throw bolt, 2 3/8" or 2 3/4" backset adjustable. Radius corner face plate standard. Other options available

Door Handing - Non-handed





BHP) ITEM# SK10611DB Dark Bronze Finish

All metal components with inner anti-pick shield

Door Prep - Crossbore 2 1/8", Edge Bore 1", Latch Face 1"x2 1/4" Door Thickness - 1 3/8" to 1 3/4"

Function: Locked or unlocked by key out side or turn-piece inside. inside alway free

Cylinder - 5 pin KW1 keyway. Other options available

Strike - Packed with 1 Pc 1 x 2 1/4" radius corner strike and 1 Pc full lip radius corner strike. Other options available

Latch - 1" throw bolt, 2 3/8" or 2 3/4" backset adjustable. Radius corner face plate standard. Other options available

Door Handing - Non-handed