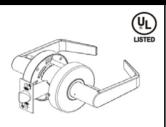
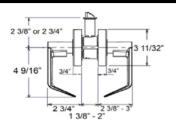
TER HOME PRODU

PARK PRESIDIO COLLECTION COMMERCIAL GRADE II LEVERS. MEET ADA CODE MATTE BLACK FINISH





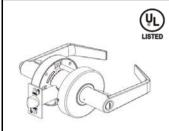
BHP ITEM# 94144BLK - Passage Set

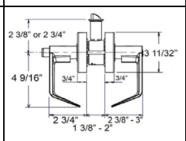
ANSI Grade II cylindrical passage set. UL listed, 3 hour fire rating Door Prep - Crossbore 2 1/8", Edge Bore 1", Thru-bolt 5/16"

Door Thickness - 1 3/8" to 2' Function: Both levers always free

Strike - ASA strike standard. Other options available Latch - 1/2" throw bolt, 2 3/4" backset standard 2 3/8 backset optional. Square corner face plate standard. Other options available

Door Handing - Non - Handed





(BHP) ITEM# 94244BLK - Privacy Set

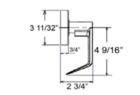
ANSI Grade II cylindrcial privacy set. UL listed. 3 hour fire rating Door Prep - Crossbore 2 1/8", Edge Bore 1", Thru-bolt 5/16" Door Thickness - 1 3/8" to 2"

Function - Outside lever locked by push button inside, inside lever always free. Outside lever also can be opened by emergency key

Strike - ASA strike standard. Other options available Latch - 1/2" throw bolt, 2 3/4" backset standard. 2 3/8" backset optional. Square corner face plate standard. Other options available

Door Handing - Non - Handed





(BHP) ITEM#94344BLK - Dummy Lever

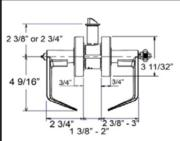
ANSI Grade II dummy lever. All metal components.

Door Prep - Surface mounted with 2 mounting screws.

Door Thickness - Greater than 1"

Function: For doors where only a pull / push is required.





BHP) ITEM# 94544BLK - Entry Set

ANSI Grade II cylindrcial entry set. UL listed. 3 hour fire rating Door Prep - Crossbore 2 1/8", Edge Bore 1", Thru-bolt 5/16"

Door Thickness - 1 3/8" to 2"

Function: Outsides locked or unlocked by key out side or center pushturn button inside. With clutch function. Inside lever always free.

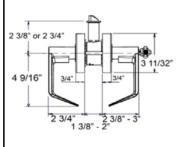
Cylinder - 6 pins, Schlage® C Keyway

Strike - ASA strike standard. Other options available

Latch - 1/2" throw bolt, 2 3/4" backset standard. 2 3/8" backset optional. Square corner face plate standard. Other options available

Door Handing - Non - Handed





(BHP) ITEM# 94644BLK - Storeroom Function Entry Set

ANSI Grade II cylindrcial entry set. UL listed. 3 hour fire rating **Door Prep** - Crossbore 2 1/8", Edge Bore 1", Thru-bolt 5/16"

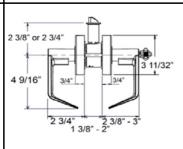
Door Thickness - 1 3/8" to 2"

Function: Outsides locked or unlocked by key out side . Clutch function. Inside lever always free. Outside lever always locked. **Cylinde**r - 6 pins, Schlage® C Keyway **Strike** - ASA strike standard. Other options available

Latch - 1/2" throw bolt, 2 3/4" backset standard. 2 3/8" backset optional. Square corner face plate standard. Other options available

Door Handing - Non - Handed





(BHP) ITEM# 94744BLK- Classroom Function Entry Set

ANSI Grade II cylindrcial entry set. UL listed. 3 hour fire rating Door Prep - Crossbore 2 1/8", Edge Bore 1", Thru-bolt 5/16"

Door Thickness - 1 3/8" to 2"

Function: Outsides locked or unlocked by key out side . Clutch function. Classroom function. Inside lever always free.

Cylinder - 6 pins, Schlage® C Keyway

Strike - ASA strike standard. Other options available

Latch - 1/2" throw bolt, 2 3/4" backset standard. 2 3/8" backset optional. Square corner face plate standard. Other options vailable Door Handing - Non - Handed